

DANISH TECHNOLOGICAL INSTITUTE

The Danish Technological Institute is a self-owned and not-for-profit institution. We develop, apply and disseminate research- and technologically-based knowledge for the Danish and International business sectors.

As such, we participate in development projects, which are of use to society in close collaboration with leading research and educational institutions both in Denmark and abroad.

ATEX Certification

Danish Technological Institute's department "Certification & Inspection" is an independent accredited Notified Body – ExNB for electrical and none-electrical equipment Ex-equipment.

Within the scope of our Notified Body no. "0396 "we issue the following certificates in accordance with Directive 2014/34/EU:

- ✓ EU Type Examination Certificate to Annex III (Module B)
- ✓ EU Unit Verification Certificate to Annex IX (Module G)
- ✓ EU Product Verification to Annex V (Module F)
- ✓ Internal Production Control to Annex VIII (Module A)



TEKNOLOGISK INSTITUT

Concerning the ATEX Quality modules (PQAN) we issue the below listed certificates through "DANCERT" under the ExNB no. "1073". Dancert is the certification body of the Danish Technological Institute.

- ✓ Notice of Conformity to Type to Annex VI (Module C1)
- ✓ Production Quality Assurance Notification to Annex IV (Module D)
- ✓ Product Quality Assurance Notification to Annex VII (Module E)

Danish Technological Institute

Gregersensvej 2 2630 Taastrup Denmark Telephone +45 72 20 20 00 http://www.dti.dk

Direct contact:

Steen Christensen: +45 7220 2693 Jakob Nittegaard: +45 7220 3466 http://www.atexdirektivet.dk





ATEX - GUIDE

A short introduction to ATEX Terminology







What is Ex-equipment / areas?

Electrical or non-electrical equipment used in an area where there is a risk of presence of a flammable atmosphere (gas or dust) - are popularly called "Exequipment" or equipment for use in Hazardous Areas.

Ex-equipment are typically used in places like:

- The chemical industry
- Oil refineries
- Off shore installations (platforms)
- Filling stations
- Tunnels/ sewers/ drains
- Milling industry/ printing-house / painting industry
- Farmer's installations
- Mining industry

Scope of the ATEX Directive 2014/34/EU

The Directive covers Electrical and Non-electrical equipment!

- "Equipment": Machines, apparatus, instruments, fixed or mobile devices, control components and so on.
- "Protective systems": e.g. equipment that can stop or delay an explosion
- "Components": Essential parts for the safety but with no autonomous function.
- Safety control and regulation equipment intended to be used outside the Ex-area but with a function, that secures the safety in the Ex-area.

Frequently used Standards - (not complete)

Electrical / Non-Electrical – Installation – Quality Requirements etc.

Protection Principles (Gas areas)	Standards
General Requirements	EN 60079-0
Oil Immersion – "o"	EN 60079-6
Pressurized Apparatus – "p"	EN 60079-2
Powder Filling – "q"	EN 60079-5
Flameproof Enclosure – "d"	EN 60079-1
Increased Safety – "e"	EN 60079-7
Intrinsic Safety – "i"	EN 60079-11
Encapsulation – "m"	EN 60079-18
Field Bus Concept (FISCO)	EN 60079-27
Laser Optics/radiation	EN 60079-28
Intrinsically Safe Systems	EN 60079-25
Zone 0 Standard Equipment with equipment	EN 60079-26
protection level (EPL) Ga	
Zone 2 Standards: Type "n" Protection	EN 60079-15
Dust Standards	
Dust – General requirements	EN 60079-0
Protection by intrinsic "iD"	EN 60079-11
Encapsulation in dust "mD"	EN 60079-18
Protection by enclosure "tD"	EN 60079-31
Construction & test	
Classification of dust areas	EN 60079-10
Non-Electrical	
Basic concepts and methodology	EN 1127-1
Basic Requirements	EN 13463-1 / EN 80079-36
Non-electrical protection principles	EN 13463-2 to -8 / EN 80079-37
Group II engines	EN 1834-1
Petrol filling stations	EN 13012
ATEX Quality Requirements	EN 80079-34
Installations	EN 60079-14
Installations/Inspection/maintenance	EN 60079-17
Equipment repair, overhaul, and reclamation	EN 60079-19
Classification of hazardous areas	EN 60079-10

Places to find Ex-information / current Harmonized Standards:

http://www.teknologisk.dk/ydelser

http://ec.europa.eu/growth/sectors/mechanical-engineering/atex/

http://ec.europa.eu

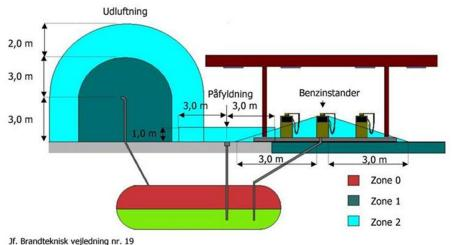
http://eur-lex.europa.eu

http://www.ds.dk





Example of Zone Classification (Filling Station)



Remark:

- ▶ In Zone 0 Ex-equipment must be designed for Category 1 use
- ▶ In Zone 1 Ex equipment must be designed for Category 2 use
- ▶ In Zone 2 Ex equipment must be designed for Category 3 use

IP Classification's - Ingress Protection to EN 60529

Definition 1 st code index	Code	IP Class	Code	Definition 2 nd code index
No protection	0		0	No protection
Objects greater than D: 50 mm	1	Example:	1	Vertically falling water drops
Objects greater than D: 12,5 mm	2		2	75° to 90° vertically falling water
Objects greater than D: 2,5 mm	3	IP 5 6	3	Spraying water 60 ⁰ from vertical
Objects greater than D: 1 mm	4		4	Splashing water from any direction
Dust protected	5 -		5	Water jets from any direction
Dust-tight	6	L	- 6	Powerful jets from any direction
		1	7	Protection at immersion
(D = Diameter)			8	Protected at continuous immersion

Exclusions from the ATEX Scope

- Medical devices intended for use in medical environment.
- Equipment and protective systems intended to for use in relation with unstable chemical substances.
- Equipment intended to for use in domestic and non-commercial environments where flammable atmosphere is only a result of accidents.
- Personal protective equipment covered by Directive 89/686/EEC. Seagoing vessels and mobile offshore units together with equipment on board such units.
- Means of transport i.e. vehicles, trailers, planes used for transportation. (Vehicles used in potential explosive atmosphere are <u>not</u> excluded).

Essential Health and Safety Requirements Annex II of Directive 2014/34/EU

- Principle of integrated safety
- Specific conditions of inspection and maintenance
- Environmental conditions
- Marking
- Instructions for use
- Choice of materials
- Design and manufacture
- Risk caused by software
- Ex atmospheres caused by the presence of gas, vapours and mist.
- Explosive atmospheres caused by presence of air-dust mixtures.
- Potential ignition sources:

Sparks, flames, electric arcs High surface temperatures Acoustic energy, radiation: optical, Electromagnetic or other sources





Classification by Group and Category according to intended use - Surface industry (not mining)

Area	Category of Equipment to ATEX Definitions	Presence or Duration of Explosive Atmosphere	Level of Protection Faults to Allow for	Comparison with Present Practice
	1	Continuous presence Long Periods Frequent	Very high level of protection: 2 types of protection or 2 independent faults	Group II Zone 0 (gas) Zone 20 (dust)
Equipment Group II (surface industry)	2	Likely to occur	High level of protection: 1 type of protection. Habitual frequent malfunction	Group II Zone 1 (Gas Zone 21 (dust)
	3	Unlikely to occur Present for a short period	Normal protection: Required level of protection.	Group II Zone 2 (gas) Zone 22 (dust)

Inflammable substances for all 3 Categories can be Gas, Vapours, Mist, or Dust

Temperature Classes — (T-class)

	T1	T2	T3	T4	T5	T6
Maximum Surface temperature of equipment - taking the maximum Ambient temperature into account.	450 °C	300 °C	200 °C	135 °C	100 °C	85 °C

To ensure Ex-equipment can be safely used, the Gas Group must be known and the Temperature Class must be compared with the spontaneous temperature of the present flammable atmospheres.

GENERAL ELECTRICAL PROTECTION CONCEPTS						
EN / IEC ST	TANDARD	Co	de	Protection	ZON	1E
Gas	Dust	Gas	Dust	Principle	Gas	Dust
60079-0				General Requirements		
60079-1		Ex da Ex db Ex dc		Flameproof	0 (gas sensors) 1 2	
	60079-31		Ex ta Ex tb Ex tc	Enclosure		20 21 22
60079-2			pxb pyb pzc	Pressurized	1 1 2	21 22
60079-5		Ex q		Powder Filling	1	
60079-6		Ex o		Oil Filed	1	
60079-7		Ex e		Increased Safety	1	
60079-11		Ex Ex Ex	ib	Intrinsic Safety	0 1 2	20 21 22
60079-15		Ex nA EX nR Ex nC		Non-sparking Restricted breathing Enclosed break	2	
60079-18		Ex Ex Ex	mb	Encapsulation	0 1 2	20 21 22





Marking Plate Minimum requirements (example)

Marking Gas

EX-Safety Corp.
Bahnhofstrasse 2
CH-8712 Buchs

Load Cell Type: 1709Ex, series 116

(0396 Ex II 1G,
DTI 18ATEX 1234X

Ex ia IIC T6 Ga

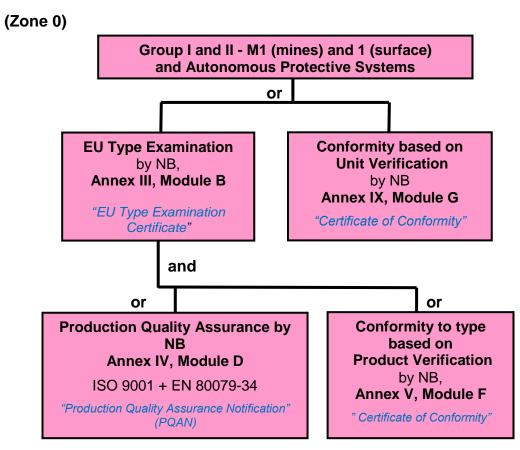
Ui: 28 V, Ii: 98 mA
Ci.: 10 nF, Li: 0 mH, Pi: 0,85 W

Marking Dust



Explosion Groups – Temperature Classification according to MESG (Maximum Experimental Safety Gap)					
Temperature Class	IIA > 0,9 mm	IIB ≤ 0,9 to 0,5 mm	IIC < 0,5 mm		
T1 > 450 °C	Acetone Ammonia Benzene – pure Ethane Ethyl chloride Carbon monoxide Methane Methanol Napthalene Phenol Propane Toluene	Town gas	Hydrogen		
T2 >300 ≤ 450 °C	Ethyl alcohol i-amyl acetone n-butane n-butyl alcohol Cyclohexane Acetic anhydride	Ethylene Ethylene oxide	Ethine (acetylene)		
T3 >200 ≤ 300 °C	Petroleum spirit – gen. Diesel fuel Jet propulsion fuel Heating fuel DIN 51603 n-hexane	Ethylene glycol Hydrogen sulphide			
T4 >135 ≤ 200 ° C	Acetaldehyde	Ethyl ether			
T5 >100 ≤ 135 °C					
T6 >85 ≤ 100 ° C			Carbon disulphide		

Conformity assessment procedure - Equipment-Category 1 and M1

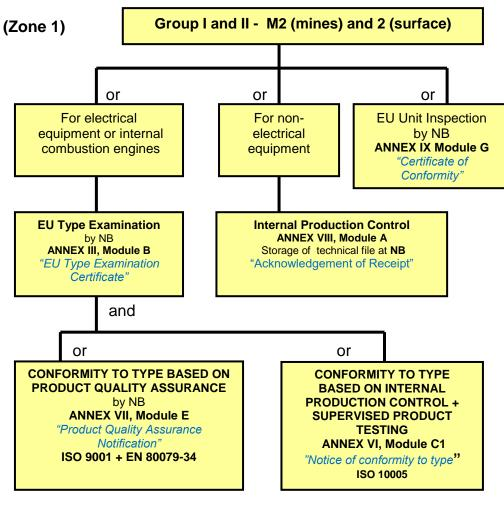


NB: Notified Body



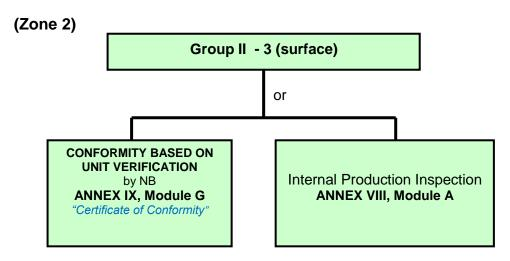


Conformity assessment procedure, equipment-category 2 and M2



NB: Notified Body

Conformity assessment procedure, equipment-category 3



Marking of equipment to 2014/34/EU

In addition to the required CE marking, equipment must carry specific marking for potentially explosives atmospheres:

